Articulated Boom Lifts ANSI A92.20, CSA B354.6

Genie® Z®-80/60

Specifications

Models	Z-80/60		
Measurements	US	Metric	
Working height max.(1)	84 ft	25.77 m	
Platform height max.	78 ft	23.77 m	
Horizontal reach max.	60 ft	18.29 m	
Below ground reach	15 ft 10 in	4.83 m	
Up and over clearance max.	29 ft	8.83 m	
Platform length (8 ft/6 ft)	3 ft/2 ft 6 in	0.91 m/0.76 m	
B Platform width (8 ft/6 ft)	8 ft/6 ft	2.44 m/1.83 m	
• Height - stowed	9 ft 10 in	3.00 m	
Length - stowed	37 ft	11.27 m	
Length - storage/transport (jib tucked under)	24ft 10.5 in	7.3 m	
■ Length - transport	37 ft	11.27 m	
6 Width	8 ft 2 in	2.49 m	
(1) Wheelbase	9 ft 4 in	2.85 m	
Ground clearance - center	12 in	0.30 m	

Productivity

Lift capacity max unrestricted	500 lb	227 kg
Platform rotation	160°	
Jib length	6 ft	1.83 m
Vertical jib rotation	135°	
Turntable rotation	360°	
Drive speed - stowed ⁽²⁾	3.0 mph	4.83 km/h
Drive speed - raised	0.68 mph	1.1 km/h
Gradeability - stowed ⁽²⁾	30 %	
Tilt sensor activation (front to back/side to side)	4.5°/4.5°	
Turning radius - inside/outside	14ft 6in/24ft 6in	4.42 m/7.47 m
Tires	18-625 NHS	

Power

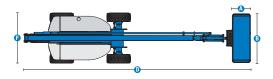
Power	Die	Diesel 12V DC	
Auxiliary power unit	12\		
Hydraulic tank capacity	45 gal	170L	
Fuel tank capacity	35 gal	132L	

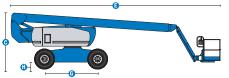
Weight(3) and Floor Loading(4)

Weight, 2WS	37,500 lb	17,010 kg
Weight, 4WS	38,000 lb	17,237 kg
Tire contact pressure	130 psi	896 kPa
Occupied floor pressure (tires)	377 psf	18.05 kPa

Sound and Vibration Levels

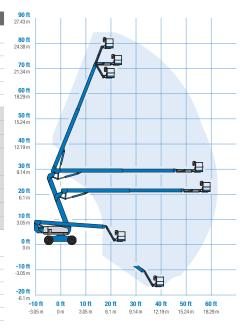
Sound Pressure level (ground workstation)	85 d	IBA
Sound Pressure level (platform workstation)	74 d	IBA
Vibrations	8 ft 2 in/s ²	2.5m/s^2





(1) The metric equivalent of working height adds 2 m to platform height. The imperial equivalent adds 6ft to platform height.

Range of motion Z-80/60





⁽²⁾ Gradeability applies to driving on slopes and may vary depending on options and machine configurations. See operator's manual for details regarding slope ratings.

⁽³⁾ Weight refers to standard configuration and may vary depending on options and/or country standards.

⁽⁴⁾ Floor loading information is approximate and may vary depending on options and machine configurations. It should be used only with adequate safety factors.

Articulated Boom Lifts ANSI A92.20, CSA B354.6

Genie® Z®-80/60

SKU: Standard Model

• **Z8000001AF0049:** Z-80/60, 4WD

• **Z8000001AF0078:** Z-80/60, 12kW Welder Ready, 4WD, 2WS

* Build to Order

Opt	tion availability	S	S+	Bt0
_	67 hp, 50 kW, Perkins, 404F-E22TA, Turbo Diesel, T4f	V	V	V
Power	70 hp, 52 kW, GM Vortec 3.0L Gas/LPG Dual Fuel	1	V	V
	74 hp, 55 kW, Deutz TD2.9L4 turbo diesel, Tier 4f	V	V	V
	Cold weather package			0
	Diesel air intake pre-cleaner			
	LPG tank 33.5 lb		0	0
	Positive air shutdown system			0
	Auto engine fault shutdown	V	~	V
	Engine gauge display	V	V	V
=	6ft/1.83m dual-entry platform with side swing gate			
	8ft/2.44m tri-entry platform with side swing gate	V	V	V
	Dual axis joystick steering	V	V	-V
	Thumb rocker steering			0
	Air line to platform			
	Control box covers		0	0
	Lift Guard Full Mesh panels			0
	Lift Guard Half Mesh panels			
	Light Package: drive and work lights		0	0
	Platform auxiliary top rail			
_	3kW AC Generator, 110V/60Hz			
Platform	3kW AC Generator, 220V/50Hz			
유	12kW Welder ready			0
<u>a</u>	6ft/1.83m Jib			
_		<u> </u>	V	~
	AC Power cord to platform	V	V	
	Alarm package: flashing beacons, descent, travel and tilt alarms	V	V	
	Drive enable system	V		
	Horn Lift Guard Contact Alarm	V	V	V
		V		V
	Lift Tools Work Tray	V	V	
	Platform load sense system	V	V	
	Proportional controls	V		
	Self-leveling platform	V	V	
	Telescoping riser for up and over	V		
	Lift Connect Telematics		0	0
	Telematics-ready	V	V	V
	Lift Connect with Access Manager upgrade		0	0
	Biodegradable hydraulic oil			
	Cold weather hydraulic oil			
	Fire resistant hydraulic oil			0
	Rough terrain, foam-filled tires	V	V	V
S	Rough terrain, foam-filled, non-marking tires		0	0
Chassis	2 wheel steering	V	V	
i a	4 wheel steering			
O	Deluxe hostile environment kit			
	Hostile environment kit			0
	2 speed wheel motors	V	V	V
	Active oscillating axle	V	V	V
	Chassis tilt drive function cut-out	~	V	V
	Chassis tilt lift function cut-out	V	V	V
	Hour meter	1	V	V

S Standard
S+ Standard +
■Bt0 Build to Order
✓ Standard Features
O Options







Genie FastMast

3 Steering Modes

Outreach 60ft/18m



Genie Genuine Accessories(1)

- Lift Tools Productivity Tools
- Lift Connect Telematics
- Tech Pro Link Handheld Device
- (1) More accessories available from Genie Genuine Parts.

Product specifications are subject to change without notice or obligation. Photographs and/or drawings herein are for illustrative purposes only. Refer to the appropriate Operator's Manual for instructions on proper equipment use. Failure to follow instructions in the Operator's Manual may result in serious injury or death. The only warranty applicable to our equipment is the standard written warranty applicable to the particular product and sale and we make no other warranty, express or implied. Products and services listed may be trademarks, service marks or trade names of Terex Corporation and/or their subsidiaries in the USA and many other countries. Terex, Genie, Quality By Design, Xtra Capacity, Lift Power, Lift Guard, Lift Tools, Lift Connect and Tech Pro Link are registered trademarks of Terex Corporation or its subsidiaries.

05/2

